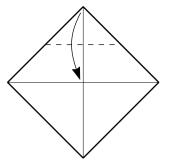
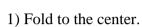
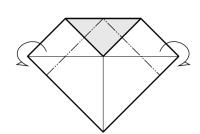
Penguin

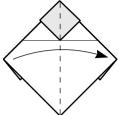
Diagrammed by: František Grebeníček (2000) www.origami.cz





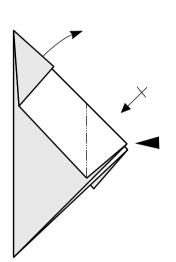


2) Fold backwards.

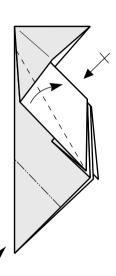


3) Fold in half.

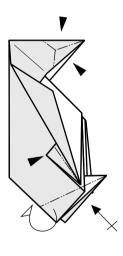




4) Pull out head. Reverse-fold flap on the right side and repeat behind.



5) Complete wings. Reverse-fold lower flap.



6) Squash beak. Reverse-fold tips of wings. Fold inwards to 7) Finished penguin. complete feet.

