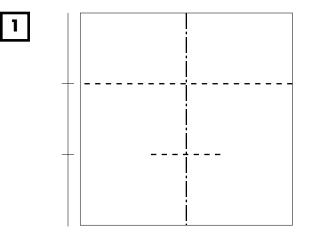
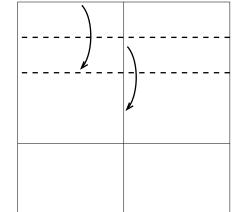
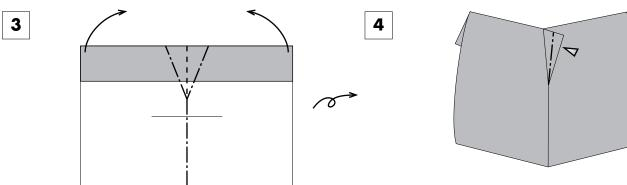
Shark Tooth Matt Slayton • Diagrams Alex Barber • 1995



2

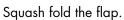


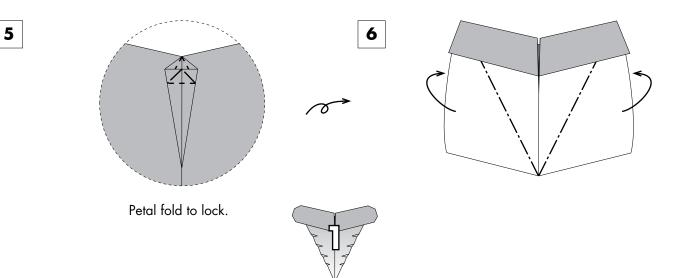
Precrease - the horizontal creases are thirds. The bottom third is only a pinch.

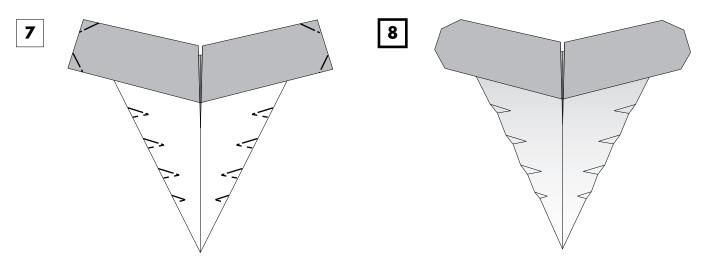


Make a small reverse fold at the top while mountain folding the model in half.

The model will not lie flat after this step.







Round the edges along the top of the tooth and crimp the edges.

